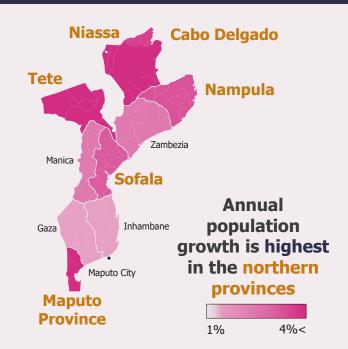
POPULATION DYNAMICS IN MOZAMBIQUE

While growth rates are decreasing the population continues to increase

> **Annual growth rate** 2.7% 2.6%





Nationally, about 0.75 million additional peoples added per year

Contributors to population growth





more births than deaths

Population sex ratio





more women than men

of the population lives in rural areas





There are more young people in rural areas than urban





of the population

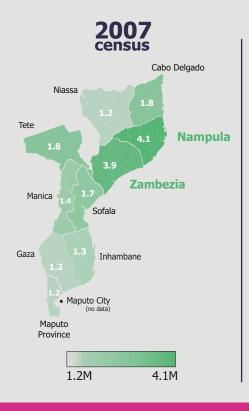


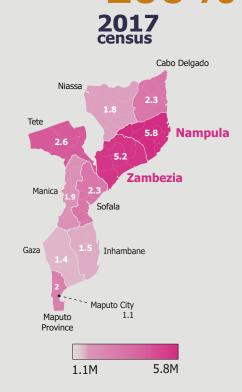


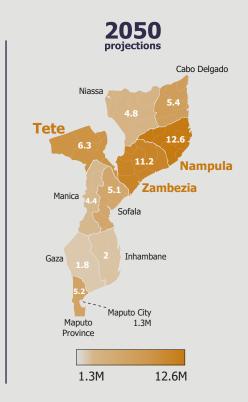


Population projections by province

By 2050, the population in the northern provinces is predicted to increase by more than







▶ Youth Dependency Ratio

Young people (under 15), who are dependant on the working-age population



Maputo City and Province Northern Provinces





per 100 working-age adults

Note: The trend did not shift in the last ten-year period between the 2007 and 2017 population census

Recommendations:

In order to determine whether and where additional investments are needed to accelerate the fertility transition, policymakers in Mozambique should examine which provinces experience the highest youth dependency ratio.



